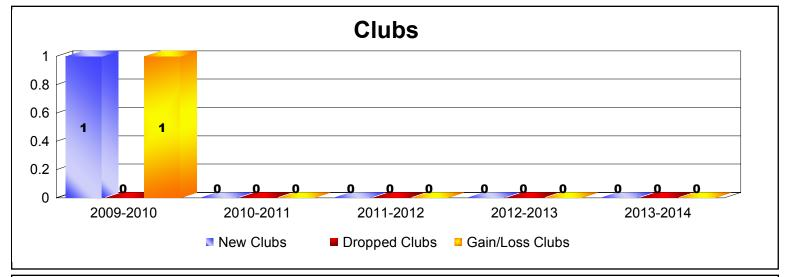
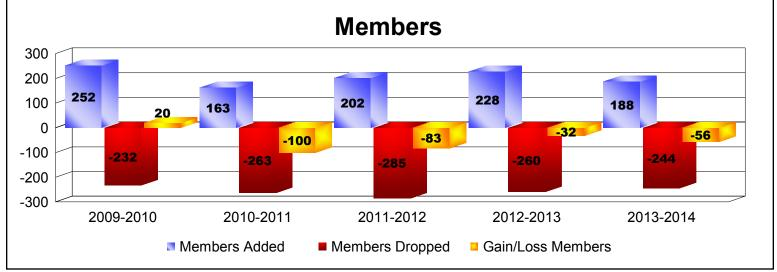
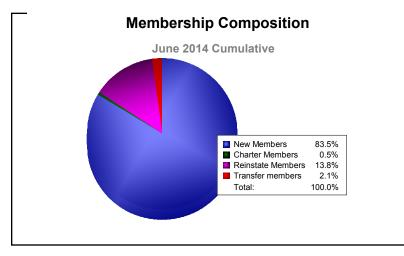
District 1 BK

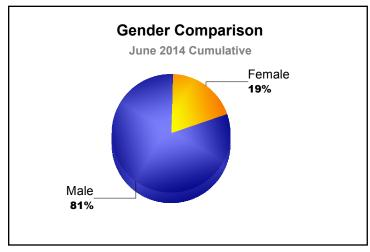
As of June 2014 Cumulative

Year	New Clubs	Dropped Clubs	Gain/ Loss Clubs	New Members	Charter Members	Reinstate Members	Transfer Members	Total Member Added	Total Members Dropped	Gain/ Loss Members
2009-2010	1	0	1	212	23	15	2	252	-232	20
2010-2011	0	0	0	144	0	7	12	163	-263	-100
2011-2012	0	0	0	160	0	13	29	202	-285	-83
2012-2013	0	0	0	204	0	11	13	228	-260	-32
2013-2014	0	0	0	157	1	26	4	188	-244	-56
Average	0	0	0	175	5	14	12	207	-257	-50









MBR0065 Page 1 of 1 9/2/2014 12:31:41PM